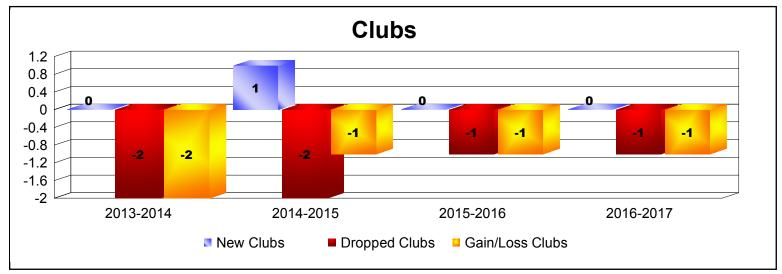
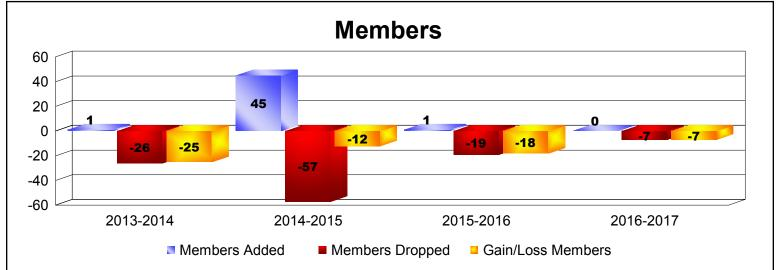
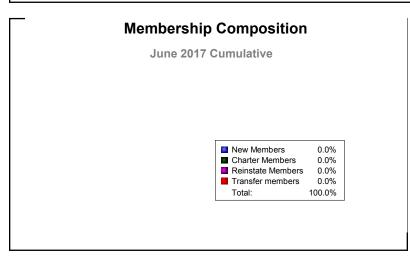
Disbanded DistrictsAs of June 2017 Cumulative

| Year | New Clubs | Dropped Clubs | Gain/ Loss Clubs | New Members | Charter Members | Reinstate Members | Transfer Members | Total Member Added | Total Members Dropped | Gain/ Loss Members |
|-----------|--------------|------------------|------------------------|----------------|--------------------|----------------------|---------------------|--------------------------|-----------------------------|--------------------------|
| 2013-2014 | 0 | -2 | -2 | 1 | 0 | 0 | 0 | 1 | -26 | -25 |
| 2014-2015 | 1 | -2 | -1 | 3 | 41 | 1 | 0 | 45 | -57 | -12 |
| 2015-2016 | 0 | -1 | -1 | 0 | 0 | 1 | 0 | 1 | -19 | -18 |
| 2016-2017 | 0 | -1 | -1 | 0 | 0 | 0 | 0 | 0 | -7 | -7 |
| Average | 0 | -2 | -1 | 1 | 10 | 1 | 0 | 12 | -27 | -16 |









MBR0065 Page 1 of 1 8/27/2018 9:22:15AM